
IPEDS

Part Selection

		Non-degree/ n-certificate-seeking	Total, <u>full-time</u> <u>undergraduate</u> students	
Nonresident alien				

`3,/*4&3-2(,/<-)&\$3(-\$: -\$/3(<u>|/| @\$^*-2</u>*<u>,&%/,-\$</u>30<u>' 2-&</u>,/,_2(,/<5@/F&,_>Ž(Ž=Ž=



Part A - Fall Enrollment by race/ethnicity and gender

`3,/*4 &3-_2(_/<-) &\$(-\$: -\$'3\(\frac{1}{2}\) <u>@\$2*_2**_8\%_-\$30_'2-&_/</u>,_2(_/<5@/F&,_>žQŽ=Ž=

.

J &3

		Degree/certificate-se	Non-degree/	Total, <u>part-time</u>		
Students enrolled for <u>credit</u>	<u>First-time</u>	<u>Transfer-in</u> (non-first-time entering)	Continuing/ Returning	Total	non-certificate-seeking	<u>undergraduate</u> students
Nonresident alien				*		*
Hispanic/Latino		4	28	%\$		%\$
American Indian or Alaska Native				*		*
Asian	1		4	•		
Black or African American		1	5	((
Native Hawaiian or Other Pacific Islander				*		*
White	2	12	46	(*		(*
Two or more races			6	((
Race and ethnicity unknown			2	\$		\$
ı/Ø1 23	%	" +	&"		*	

K /4 &3

		<u>Degree/certificate-s</u>	Non-degree/	Total, <u>part-time</u>		
Students enrolled for <u>credit</u>	<u>First-time</u>	<u>Transfer-in</u> (non-first-time entering)	Continuing/ Returning	Total	non-certificate-seeking	undergraduate students
Nonresident alien	1			п		

Part A - Fall Enrollment by race/ethnicity and gender

`3,/*4&3-2(,/<-)&\$3(-\$: -\$/3(<u>|/| @\$^*-2</u>*<u>,&%/,-\$</u>30<u>' 2-&</u>,/,_2(,/<5@/F&,_>Ž(Ž=Ž=

•

•		
•		


	,	• • • • • • • • • • • • • • • • • • • •	 9
3,/**4 &32(./<-) &,\$3(-\$: -\$/31f1.			

Part A - Fall Enrollment by race/ethnicity and gender

`3,/*4&3-2(,/<-)&\$3(-\$: -\$'3(4<u>/| @\$^*-2**,8%/,-\$</u>\$0<u>' 2-&</u>,/,_2(,/<5@/F&,_>Ž(Ž=Ž=

.

. _



Part A - Fall Enrollment by Distance Education Status

3,/*4 &3-,2(,/<-) &,\$3(-\$: -\$'3\(\frac{1}{2}\) <u>@\$2*,2**,8\%',-\$30' 2-&,</u>/,,2(,/<5@/F&, >žQ*=Ž=

<u>Underg</u>		
		<u>Graduate Students</u>

12**. 3,/**4 &3-.L/-2*(

J &3

Students enrolled for credit	full-time students	Total part-time students	Grand total, all students
Nonresident alien	29	5	%
Hispanic/Latino	62	35	&+
American Indian or Alaska Native	1	2	%
Asian	8	4	"\$
Black or African American	23	28	


12**; 3,/**4 &3-,L/-2*(

J &3

Students enrolled for credit	Total full-time students	Total part-time students	Grand total, all students
Nonresident alien	853	89	&) \$
Hispanic/Latino	384	136	' \$*
American Indian or Alaska Native	1	0	н
Asian	122	41	"(%
Black or African American	104	26	" %*
Native Hawaiian or Other Pacific Islander	2	1	%
<u>White</u>	943	314	"#\$' +
Two or more races	61	18	+&
Race and ethnicity unknown	78	26	"*)
ı/ 0 1 23	\$#),	(1 11	%# &&

K / 4 & 3

Students enrolled for credit	Total full-time students	Total part-time students	Grand total, all students
<u>Nonresident alien</u>	257	30	\$, +
Hispanic/Latino	154	40	" &)
American Indian or Alaska Native	0	0	*
Asian	77	11	1.1
Black or African American	37	17	')
Native Hawaiian or Other Pacific Islander	0	0	*
White	260	64	%\$)
Two or more races	32	7	%6
Race and ethnicity unknown	36	9);
1/04-123			



12**. 3,/**4 &3-.L/-2*(

J &3

Students enrolled for credit	Total full-time students	Total part-time students	Grand total, all students
Nonresident alien	34	0	%
Hispanic/Latino	24	9	%%
American Indian or Alaska Native	0	0	*
Asian	5	6	
Black or African American	3	4	+
Native Hawaiian or Other Pacific Islander	0	0	*
<u>White</u>	87	46	" %%

12**. 3,/**4 &3-.L/-2*(

J &3

Students enrolled for credit	Total full-time students	Total part-time students	Grand total, all students
<u>Nonresident alien</u>	98	6	"*)
Hispanic/Latino	58	35	&%
American Indian or Alaska Native	0	1	"
Asian	16	5	\$"
Black or African American	25	7	%\$
Native Hawaiian or Other Pacific Islander	0	0	*
White	173	75	\$),
Two or more races	12	7	" &
Race and ethnicity unknown	7	2	&
ı / <i>0</i> 1 23	% &	" %	'\$+

K /4 &3

174 03			
Students enrolled for credit	Total full-time students	Total part-time students	Grand total, all students
Nonresident alien	54	6	(*
Hispanic/Latino	67	12	+&
American Indian or Alaska Native	0	0	*
Asian	22	0	\$\$
Black or African American	23	5	\$,
Native Hawaiian or Other Pacific Islander	0	0	*
White			

12**; 3,/**4 &3-,L/-2*(

tudents enrolled for credit	Total full-time students	Total part-time students	Grand total, all students
lonresident alien	511	57	'(
lispanic/Latino	515	179	(&
merican India d <u>yn</u>			

Part B - Fall Enrollment by Age and Gender for Part-time Undergraduate Students

`3,/*4 &3-2(,/<-) &\$(-\$:-\$/3(f)<u>/| @\$*-2**,8%/,-\$</u>\$0<u>'2-&</u>/,_2(,/<5@/F&,_>Ž(Ž=Ž=

Age	Part-time Undergraduate Students	
	Men	Women

Part B - Fall Enrollment by Age and Gender for Full-time Graduate Students

Age	Full-time Graduate Students		
	Men	Women	
Under 18	1		
18-19	1	1	
20-21	28	129	
22-24	831	1,511	
25-29	1,139	1,345	
30-34	454	460	
35-39	183	209	
40-49	170	197	
50-64	72	72	
65 and over	3	5	
Age unknown/unreported	0	8	
ı/0₹?00Ž.₫ 2/05/6?/.2/=.?623. <i>=/</i> 7.5·1/;/5//9	\$#,\$	%#&%+	

37 of 49 4/22/2021, 9:00 AM

Part B - Fall Enrollment by Age and Gen Age

*\$ _23B_/ <b ,="" :="" <u="">E. (-!-\$4 & '-80, &&M4&-\$£@2-&! (&&A\$0; 3' & 0, 2': 2-& (-: '-&3-(_fj&%', -&'_\$3, 2,NH_&3, /**,7*) \$3,>Ž_4/3-) (_/ <0, 2': 2-\$30_) \$0) _(@) //'	./ _{, .} , &@&\$6\$30 _. -) &\$
O · · D	
•	
	ı

39 of 49 4/22/2021, 9:00 AM

Part C - Residence of First-time Undergraduates

Part C - Residence of First-time Undergraduates

`3,/*4 &3-,2(,/<-) &\$(-\$: -\$/3\f_/_@\formu^*-\formu^*, &\formu_, -\$30_2-&,/,,2(,/<5@/F&, >\tilde{Z}=\ti

State of <u>residence</u>		

Part E - First-time Bachelor's Cohort Retention Rates (Part-time)

- ARÁMÁÁÁBRÍCÁ**part-time, first-time bachelor's-seeking**ÁÇNÁÁÁRDÇÁRÁNÉEÇÁÁBÉBÉBÉ
 ÈANÁÉÐERÁÁLÍÉDREÐÁÁÁÇRGÁHIÁMÍÍÍÍÍÁNÁRÁ IRÁÁÁÇNINÁÇÁJAÉGBÚRÁLÍÁÇNÁÁÁRNÁLIÇÁLÍÉDREÐÁÁRÁHIÁMÍÍÍÍNÁÉÁLBÉNÁBÁÐÁRÁLÍÉDREÐÁÁÁBÉBÉNÉÁGIÉAÁAÇÇÁBÐÓÉÁÉÁHIÁMÍÍÍÍÍÁÇDINÁÇAL
- MEIDÉÁLA I ÉÁLABÍODÁÁ ARDOJOBÁÉ ÁL BÉDERÍDÉÁÁ ABÉBÉNÁÁ ARDÁÉINÁÉBÉÍ É BÍARBÓNÁ I NÁNDÉÁIRÁLÁKOI I ROEE
 ÓÁL BÉDÁRRÍDÉÁJÁ ÓÁJÁG JEBRGÓBÓJÁRAÁÓOS I MIDÉÁJRA Ð OÁÉIBRÍGDÁ Á ARDÁÉIRÁEÐ DIDÉÁJÁBÉBÉNÍ L ÉBÍJÁRÐNÓ ÁÁRRÓJOÐ JERGÍÐÁ I ROEBÍDÉÁJÁBÉNÍ L ÁRÁNDB I HOL I RÁJLÁÉÐ I RÁRDÍCÍÁIG I OJÁÁMIÐB ÇAÊNAKEKIÊAN I EÐ AAKBEÁÁÇIJERÁKA ERGINÉBÇAKA I IMAANDA I ANNAKANOMINDAK JÁRNAKA EÐ KAKEKA I EÐ AAKBEÁÐERÁ I BÁR GALVERÁ BEÐ ÁÐ BÁR EÐ ARÐUJÁ ÉÐ ÁRÐA EÐ ARÐUJÁ ÉÐ BÁR FRA Í BÁR GALVERÁ BÆÐ EÐ ARÐUJÁ ÉÐ BÁR FRA Í BÁR GALVERÁ BÆÐ EÐ ARÐUJÁ ÉÐ BÁR FRA Í BÁR GALVERÁ BÆÐ EÐ ARÐUJÁ ÉÐ BÁR FRA Í BÁR GALVERÁ BÁR FRA Í BÁR
- ÓÁŁ BĒDĪĶĒNĒĀĪĀÇIBRĪOBÔĪJĪĶĒĀĪŌSONĪĒĒÇIPNEÐĀĪO I ĀÉĀĪBĒŅÇFÇĀĀKEFRGĀ<u>CNĀĀČĪ I OĒB I Ā</u>ĪĢDĀĀĀÆDÇĪL ÉBĪ L ĀĒĀĪĀÔĀĪĀĀĀĀĒBÐĪNĒĀĪKĒBÐĪNĒĀĪKĒĢUPNEÐĀĪĀBĒBĒNJĀKĒĀĪŌŠNĪOĀDĪL ÉBĪĒ I NĀĪĒĀFĀKĒBĪĪĀĀĪ I NDĒĀĪKEÇUDĀDBER

Part F - Student-to-Faculty Ratio	
″-: ' &3-! -/!12@ *-B _. ? 2-\$⁄	
	
	22

46 of 49 4/22/2021, 9:00 AM

Prepared by

Edit Report

Fall Enrollment

Source	Description	Severity	Resolved	Options
Screen: Part A - Fall Enrollment for Part-time Undergraduate Students				
Screen: Part E - First-time Bachelor's Cohort Retention Rates (Full-time)				
Screen: Part E - First-time Bachelor's Cohort Retention Rates (Part-time)				
Screen, raftE	That time bachers a condition trates (i ai came)			

49 of 49