Overview

The Fall Enrollment component collects student enrollment counts by level of student, enrollment status, gender and race/ethnicity. In addition, first-time student retention rates and the student-to-faculty ratio are collected. Every other year data on residence of first-time undergraduates is required and in opposite years, enrollment by student age is required to be reported.

Institutions operating on a traditional academic year calendar (semester, trimester, quarter, or 4-1-4) report Fall enrollment as of the institution's official fall reporting date or October 15. Institutions operating on a calendar that differs by program or that enrolls students on a continuous basis (referred to as program reporters) report Fall enrollment as students enrolled any time during the period August 1 and October 31.

8UhU'FYdcfh]b['FYa]bXYfg.

•Institutions must continue to report using the new race/ethnicity categories.

• Institutions must continue to use the new postbaccalaureate degree categories (eliminating the first-professional category and reclassifying those programs). All postbaccalaureate students are to be reported as graduate students for enrollment purposes, including any doctor's-professional practice students (formerly first-professional).

•Part B, Enrollment of students by age, is fYe i]fYX this year.

•Part C, Residence of first-time degree/certificate-seeking undergraduates, is cdh]cbU` this year.

FYgc i fWYg.

To download the survey materials for this component: Survey Materials

To access your prior year data submission for this component: Reported Data

Part C Selection DUfh'7'flFYg]XYbWY'cZ':]fgh!H]aY'8Y[fYY#7Yfh]Z]WUhY!GYY_]b['lbXYf[fUXiUhYgL']g'cdh]cbU`'h\]g'mYUf"

8 c'mc i k]g\'hc'Wc a d`YhY'DUfh'7'h\]g'mYUf3

=Z`mc i `gY`YWh`fiMYgfiž`mc i `k]```VY`YIdYWhYX`hc`Wc a d`YhY`h\Y`DUfh`7`gWfYYbg"

=Z'mci'gY`YWh'fiBcfiž'mci'k]``'g_]d'DUfh'7"

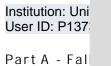
$\mathbf{\bullet}$	Yes, I will complete Part C
U.	

No, I will not complete Part C

Part A - Fall Enrollment for Full-Time Undergraduate Students

9bfc``a Ybh'UgʻcZʻh\Y']bgh]h							
<u>: i``!h] a Y` I bXYf [fUX i UhY</u> `Gh i XYbhg							
<u>+</u>		r big					

<u>Black or</u> <u>African</u> American			





a-Main Campus (137351) art-time Undergraduate Students fc``aYbh'Ug`cZ'h\Y']bgh]hih]cbfg`<u>cZ?]WJU``ZU```fYdcfh]b[`XUhY</u>`cf'Ug`cZ'CWhcVYf'%)ž`&\$%' DUfh!h] a Y I bXYf [fUX i UhY Gh i XYbhg WY:Ug'<]gdUb]W#@Uh]bc Non-degree/ non-certificate-seeking sate-seeking Total, part-time undergraduate students Total degree/certificate-seeking ontinuing 27 10 187

30

606

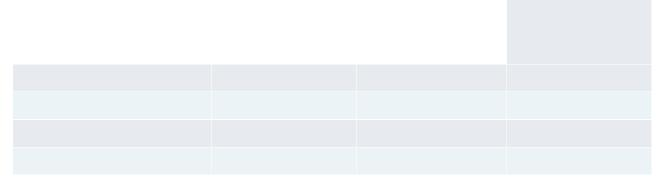
11

202

<u>Black or</u> <u>African</u> American			

Native Hawaiian or Other Pacific		

Part A - Fall Enrollment by Distance Education Status



Part A - Fall Enrollment Summary


	``aYbh'GiaaUfm		
Students enrolled for credit	Total full-time students	Total part-time students	Grand total, all students
AYb			

er 18 TB-Fall F	rsity of South Florida-Main Campus 11		araduate Studente		
9bf	nrollment by Age and Gende fc``aYbh'Ug'cZ'h\Y']bgh]hih]cbfg' <u>cZZ]WJU`</u>	ZU```fYdcfh]b[`XUhY`cf`Ug`cZ`C	;WhcVYf'%)ž'&\$%'	1	
	5 7 51 7 5 <u> </u>	: i``!h]aY`IbXYf	[fUX i UhY Gh i XYbhg	1	
		Men	Women		
	Under 18Under 18				
	-				

Part B - Fall Enrollment by Age and Gender for Part-time Undergraduate Students 9bfc`` a Ybh'Ug'cZ'h\Y']bgh]h i h]cbfg'cZ2]WJU``ZU```fYdcfh]b['XUhY'cf'Ug'cZ'CWhcVYf'%)ž'&\$%'

	<u></u>		
5 [Y	DUfh!h] a Y I bXYf [fUX i UhY Gh i XYbhg		
	Men	Women	
Under 18	30	10	
18-19	100	99	
20-21	357	350	
22-24	1,190	1,274	
25-29	875	1,017	
30-34	395	446	
35-39	202	263	
40-49	201	301	
50-64	81	167	
65 and over	2	6	
Age unknown/unreported	0	0	
Total part-time undergraduate students (from part A)	3,433	3,933	

Part B - Fall Enrollment by Age and Gender for Full-time Graduate Students



Part B - Fall Enrollment by Age and Gender for Part-time Graduate Students 9bfc`` a Ybh'Ug`cZ'h\Y']bgh]h i h]cbfg`cZZ]WJU``ZU```fYdcfh]b[`XUhY`cf`Ug`cZ'CWhcVYf'%)ž'&\$%'

5 [Y	DUfh!h] a Y ; fUX i UhY Gh i XYbhg			
	Men	Women		
Under 18				
18-19				
20-21				
22-24				
25-29				
30-34				
35-39				
40-49				
50-64				
65 and over				
Age unknown/unreported	0	0		
Total part-time graduate students (from part A)				

Part C - Screening Question

8]X'Ubm'cZ'mcif'Z]fgh!h] a Y`XY[fYY#WYfh]Z]WUhY!gYY_]b[`ibXYf[fUXiUhY'ghiXYbhg'flfYdcfhYX']b'DUfh'5Ł'Ybfc```k]h\]b'%& a cbh\g'cZ'[fUXiUh]b[`\][\`gW\cc``cf'fYWY]j]b[`h\Y]f'; 983

• Yes, we have first-time students who enrolled within 12 months of their high school graduation.

No, we do not have any first-time students who enrolled within 12 months of their high school graduation.

Mci`aUm`igY`h\Y`gdUWY`VY`ck`hc`dfcj]XY`WcbhYIh`Zcf`h\Y`XUhU`mcifjY`fYdcfhYX`UVcjY"



Part C - Residence of First-time Undergraduates

Total first-time degree/certificate-seeking undergraduates (from Part A)	3,736	3,677
Mci`aUm`igY`h\Y`gdUWY`VY`ck`hc`dfcj]XY`WcbhYI	h [·] Zcf [·] h\Y [·] XUhU [·] mcifijY [·] fYdcfh	YX [·] UVcjY

Part D - Total Undergraduate Entering Class

HchU``IbXYf[fUXiUhY`9bhYf]b[`7`Uggž`:U```&\$%'	
D1 Total full-time, first-time degree/certificate-seeking <u>undergraduates</u> from Part A (GR <u>cohort</u>)	3,696
D2Total <u>first-time</u> degree/certificate-seeking undergraduates (full-time + part-time) from Part A	3,736
D3Total <u>transfer-in</u> degree/certificate-seeking undergraduates (full-time + part-time) from Part A	3,355
D4 Total non-degree/certificate-seeking undergraduates (full-time + part-time) from Part A	724
D5Of the total non-degree/certificate-seeking undergraduates displayed on line D4, h\Y bi a VYf'h\Uh'UfY'bYk'hc'h\Y']bgh]hih]cb']b':U'``&\$%'	523
D6Total <u>entering students</u> at the undergraduate level BchY . This is calculated as first-time students (line D2) + students transferring to the institution (line D3) + non-degree/certificate-seeking undergraduates entering in Fall 2013 (line D5).	7,614
D7 Percentage of undergraduate entering class represented by your GR <u>cohort</u> (line D1/line D6)	49



-	

=bgh]hi h]cb. `I b]j Yfg]hmcZ'Gci h\`: `cf]XU! A U]b 7Ua di g`f%' +') % I gYf`=8. `D%' +') %

Summary

Fall Enrollment Survey Summary Four-Year Institutions with Graduate Students

=D98G'W2'YWg']a dcfhUbh']bZcfa Uh]cb'fY[UfX]b['mcif']bgh]hih]cb"'5''XUhU'fYdcfhYX']b'=D98G gi fj YmWca dcbYbhg'VYWca Y'Uj U]'UV'Y']b'h\Y'=D98G'8UhU'7YbhYf'UbX'UddYUf'Ug'U[[fY[UhYX'XUhU]b'j Uf]ci g'8YdUfha Ybh'cZ'9Xi WUh]cb'fYdcfhg"'5XX]h]cbU'`mz'gca Y'cZ'h\Y'fYdcfhYX'XUhU'UddYUfg gdYWJZ]WU'`mZcf'mcif']bgh]hih]cb'h\fci[\'h\Y'7c`Y[Y'BUj][Uhcf'k YVg]hY'UbX']g']bWiXYX']b'mcif]bgh]hih]cb@'8UhU':YYXVUW_'FYdcfhfB:FŁ"'H\Y'difdcgY'cZ'h\]g'gi a a Ufm]g'hc'dfcj]XY'mci'Ub cddcfhib]mhc'j]Yk'gca Y'cZ'h\Y'XUhU'h\Uhz'k\Yb'UVWYdhYX'h\fci[\'h\Y'=D98G'eiU']mWcbhfc` dfcWfggž'k]``UddYUf'cb'h\Y'7c``Y[Y'BUj][Uhcf'k YVg]hY'UbX#cf'mcif8:F"'7c``Y[Y'BUj][Uhcf']g i dXUhYX'Uddfcl]a UhY`mh\fYY'a cbh\g'UZhYf'h\Y'XUhU'Vc``YVh]cb'dYf]cX'WcgYg'UbX'8UhU':YYXVUW_ FYdcfhg'k]``VY'UjU]'UV'Y'h\fci[\`h\Y'<u>8UhU'7YbhYf</u>'UbX'gYbh'hc'mcif']bgh]hih]cb@'79C']b Bcj Ya VYf'&\$%("

Student Enrollment

Hchu Ybfc a Ybh7 R W D O H Q U R O O 227631157.22 H V N BT 1 0 0 5 75 336.g 2 3 ('6.08 lf 57.22 H V N BT 1 0 0 5 75 336.g 2 3 ('6 2276311 O H F W0.86667 0578039 0.8 lf 0491765 r227.24 0491765 r22749.255

DYfWfbh∶cZibXYf[fUXiUhYg`Vm`fUWf#Yh\b]Wjhm	
5a Yf]WUb`=bX]Ub`cf`5`Ug_U`BUh]j Y	\$1
5g]Ub	*1
6`UW_`cf`5Zf]WUb`5a Yf]WUb	%%i
<]gdUb]V#@Uh]bc	%- I
BUhjjY` <uku]]ub`cf`duvjjzjw=g`ubxyf< td=""><td>\$1</td></uku]]ub`cf`duvjjzjw=g`ubxyf<>	\$1
K \]hY))।
Hkc`cf`AcfY`FUWYg	1
FUWY UbX Yh\b]Wyhmiib_bckb	&ı
BcbfYg]XYbh'U`]Yb	(1
•	
DYfWfbhcZibXYf[fUXiUhY`ghiXYbhg`VmU[Y.	
&('UbX'i bXYf	+-1
&) [·] UbX [·] cj Yf	&%
5[Yib_bck b	\$1

Undergraduate Retention and Graduation Rate Cohort	
:]fgh!h]a YžZī``!h]a Y`VUWXY`cfÐg`gYY_]b[`ghi XYbh`fYhYbh]cb fUhY	, -1
:]fghlh]a Yž:dUfhlh]a Y`VUVXY`cfBg`gYY_]b[`ghlXYbh`fYhYbh]cb fUhY	(- 1
•	
;fUXiUh]cb`fUhY`Wc\cfh`Ug`dYfWfbh`cZ`hchU``YbhYf]b[ghiXYbhg	(- 1

Graduate Student Characteristics	
DYfWrbh∶cZ[fUXiUhY`ghiXYbhg`k∖c`UfY`ZYaU`Y	* \$1
DYfWrbhicZ[fUXiUhY`ghiXYbhg`k∖c`UfY`Zi``!h]aY))।