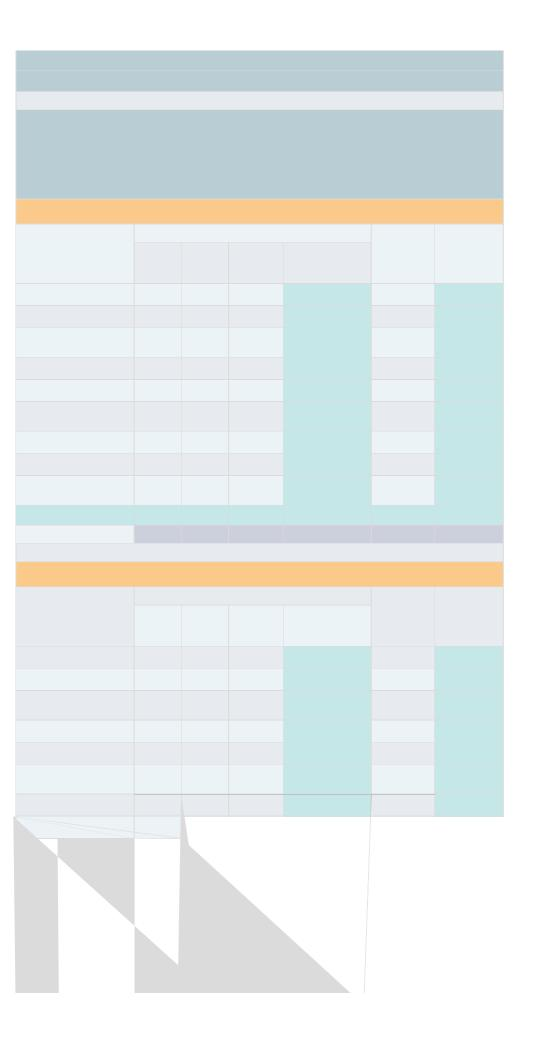


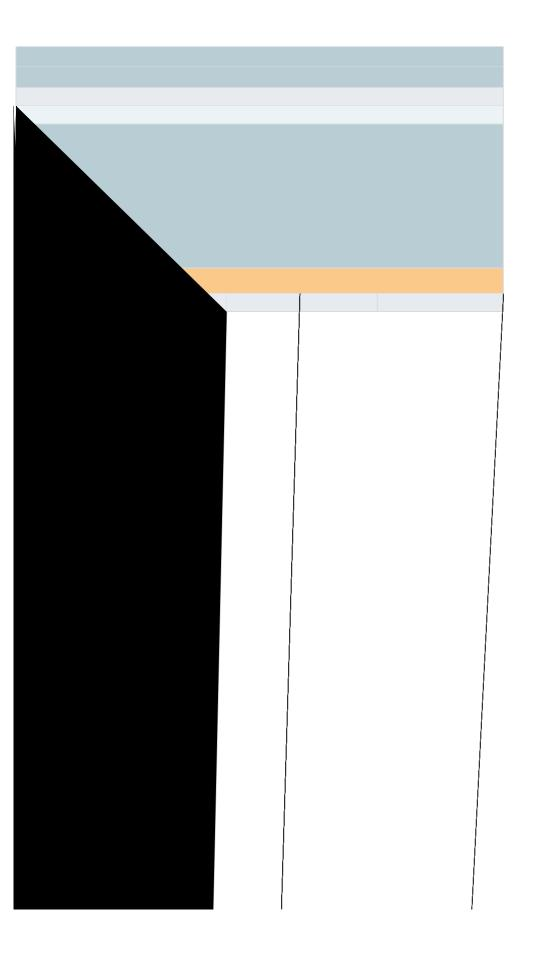
Institution: University of South Florida-Main Campus (137351)	User ID: P1373511
Part Selection	
Completion of Part C (Residence of First-Time Degree/Certificate-Seeking Undergraduates)	is optional this year.
Do you wish to complete Part C this year?	
If you salest 'Vos' you will be expected to complete the Part C screens	

If you select 'No', you will skip Part C.

O No, I will not complete Part C

Yes, I will complete Part C





Institution: University of South Florida-Main Campus (137351)

User ID: P1373511

Part A - Fall Enrollment by Distance Education Status

Tart A - Tan Emoninent by Distance				
Enrollment as of the institution's official fall reporting date or as of October 15, 2017				
	<u>Undergr</u>	<u>Undergraduate</u> Students		
	Degree/Certificate Seeking	Non-Degree/Non-Certificate Seeking	Graduate Students	
② Enrolled ^¢&/ ັ•åç^/ în distance				

Institution: University of South Florida-Main Campus (137351)

User ID: P1373511

Part B - Fall Enrollment by Age and Gender for Part-time Undergraduate Students

Enrollment as of the institution's official fall reporting date or as of October 15, 2017		
Age	Part-time Underg	raduate Students
	Men	Women
Under 18	17	11
18-19	135	117
20-21	488	547
22-24	1,197	1,138
25-29	842	880
30-34	352	413
35-39	156	233
40-49	158	239
50-64	70	97
65 and over	1	9
Age unknown/unreported	0	0

	artC	- Screening Question				
	Did any of your <u>first-time degree/certificate-seeking undergraduate</u> students (reported in Part A) enroll within 12 months of graduating high school or receiving their GED?					
	0	No, we do not have any first-time students who enrolled within 12 months of their high school graduation.				
	0	Yes, we have first-time students who enrolled within 12 months of their high school graduation.				
Y	ou may	y use the space below to provide context for the data you've reported above.				
	4					
	4					

User ID: P1373511

Institution: University of South Florida-Main Campus (137351)



Part E - First-time Bachelor's Cohort Retention Rates (Full-time)

Retention Rates Full-time, First-time Bachelor's Cohort from Fall 2016

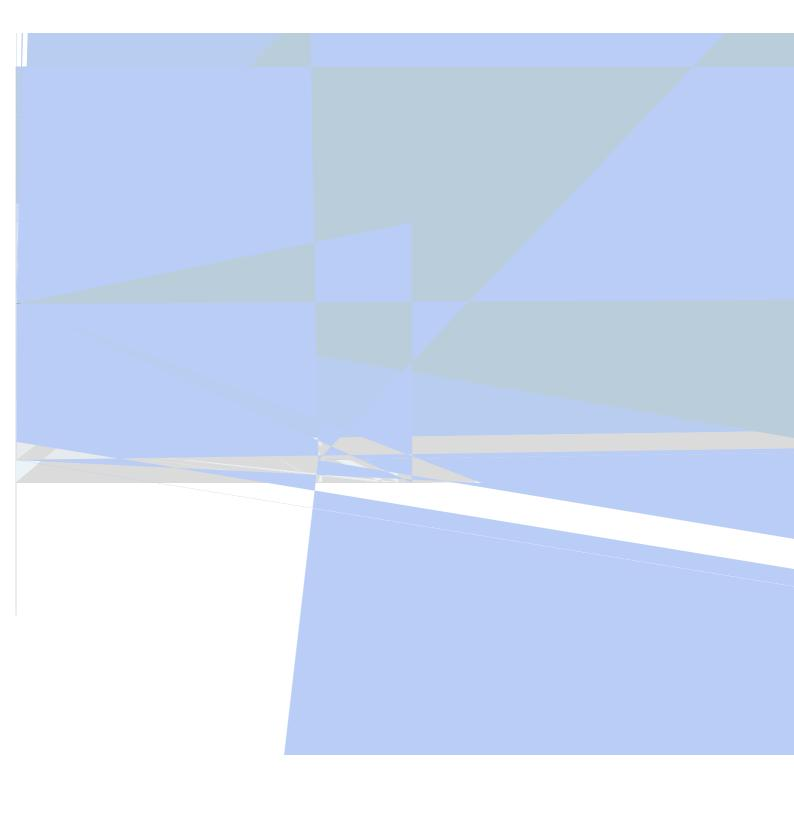
Academic reporters determine the cohort and retention as of the institution's official fall reporting date or as of October 15. Program reporters determine the cohort with enrollment any time between August 1 and October 31, 2016 and retention based on August 1, 2017.

The retention rate is calculated by the system after clicking "Save" on the screen. Exclusions are subtracted from and inclusions are added to the original cohort and the resulting adjusted cohort is used for calculating the retention rate.

Retention Data Reporting Reminders:

- Include only full-time, first-time bachelor's students in this cohort.
- Determine the full-time cohort using Fall 2016 status (e.g. if a student was full-time in Fall 2016, report them in the full-time cohort regardless of their Fall 2017 status).
- If there are no students to report in the cohort, enter zero. Do not leave the field blank.
- Report in the exclusions box (line E2a) the number of students from the cohort who left the institution for any
 of the following reasons: died or were totally and permanently disabled to serve in the armed forces
 (including those called to active duty) to serve with a foreign aid service of the Federal Government (e.g.
 Peace Corps) or to serve on official church missions.
- Report in the inclusion box (line E2b) first-time bachelor's-seeking <u>study abroad</u> students who were
 excluded from the first-time cohort (line E1) but who have re-enrolled at the institution their second year.

FULL-TIME, FIRST-TIME BACHELOR'S COHORT RETENTION: E1 Full-time, first-time Fall 2016 bachelor's cohort 4,010 E2a Exclusions from the Fall 2016 cohort 0	Prior year data (F cohort) 4,085	Fall 2015							
E1 Full-time, first-time Fall 2016 bachelor's cohort 4,010 E2a Exclusions from the Fall 2016 cohort 0	,								
E2a Exclusions from the Fall 2016 cohort 0	,								
	17								
E2b Inclusion to the Fall 2016 cohort	36								
E3 Adjusted Fall 2016 cohort (line E1- E2a + E2b) 4,023	4,104								
E4 Students from Fall 2016 cohort still enrolled as of Fall 2017 3,629	3,696								
E5 Full-time, first-time Fall 2016 bachelor's cohort retention rate (line E4 / line E3) $\%$	90	%							
You may use the space below to provide context for the data you've reported above. These context notes will be posted on the College Navigator website, and should be written to be understood by students and parents.									



Institution: Un	iversity of South	Florida-	Main Campu	s (13735 ⁻	1)	Us	ser ID: P137	351
							4	

Fall Enrollment Survey Summary Four-Year Institutions with Graduate Students

I
1

Institution: University of South Florida-Main Campus (137351)

(51) User ID: P1373511

Fall Enrollment

University of South Florida-Main Campus (137351)

Source	Description	Severity	Resolved	Options					
Screen: Part A - Fall Enrollment for Part-time Undergraduate Students									
Upload File The number entered is outside the expected range when compared with the prior year value. Please correct your data or explain. (Error #6304)									
Reason: We have an increase in First-time Part-time men for Fall 2017 from last Fall.									
Screen: Part E - First-time Bachelor's Cohort Retention Rates (Part-time)									
Screen Entry	The part-time, first-time bachelor's cohort reported in Part E (31) is outside the expected range when compared with the prior year value (Fall 2015 cohort). Please correct your data or explain. (Error #6805)	Explanation	Yes						
Reason: Smaller counts of cohort result in big differences. Also we had a decrease in enrollment from last Fall to this Fall.									